





FULL HEIGHT TURNSTILES **GF-8800Series**

GateSet Secure Line GF-8800 Series Double Full Height Turnstiles are robust products designed to function both indoor and outdoor environments, providing pedestrian access control in areas requiring high level of security. Cage type structure manufactured from heavy gauge steel enhances the strength of the GF-8800 Series to withstand against crowd pressure. Its heavy duty mechanics ensure smooth operation during the control of thousands of pedestrians at one session successively. With proven ability to handle massive crowds in places like subways or stadiums, GF-8800 Series Double Full Height Turnstiles ensure robust solutions for crowd control.

SecureLineGF-8800Datasheet v.2.0

Functional Highlights











Bidirectional

Indoor/Outdoor

Usage Areas


Access Control

Stadiums Prisons Military Sites Government Offices Embassies Airports Underground Car Parks Industrial Areas

Featured Characteristics

Heavy Duty	Designed for intense industrial usage with 100% duty cycle and heavy gauge mechanics
Flexible	Ease of integration with all access control equipment through its electronic control card
Secure	Cage type case ensures maximum security
Strong	Effective crowd control with huge strength to impact, enhanced by 12 different mounting points
Reliable	Low maintenance requirement, long product life

Products in this Series

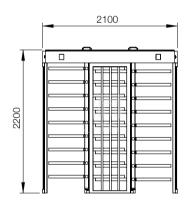


* Indoor - Very Moist and Highly Corrosive Outdoor



SecureLineGF-8800Datasheet v.2.0

Drawings and Dimensions

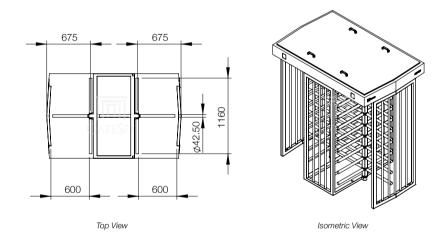


Front View

13	00
	-

* Indoor - Moist Outdoor

Side View



GF-8800 / GF-8820 / GF-8830: Electrostatic Powder Coating on Steel

Technical Specifications

GF-8840: 304 Stainless Steel - Satin Finishing GF-8800: Electrostatic Powder Coating on Steel GF-8820 / GF-8840: 304 Stainless Steel GF-8830: 316 Stainless Steel Polished Finishing All other parts are coated against corrosion 2100 x 1300 x 2200 (WxLxH) 612 (per passage) 42.5 (each) 220V-240V AC / 50Hz 250 mA / 850 mA (per passage) 30 W (per passage) -20 °C / + 70 °C IP54 Microprocessor based control for granting access. Easy integration with all kind of access control equipment Position detection with two separate micro-switches at mechanics Provided by 4 pieces of optical passage sensors controlled with PLC (optional) Two separate warning indicators at front and rear sides of the gate. Green arrow indicates "Passage Open", Red cross indicates "Passage Closed" 6 different operational modes available, programmed by means of software Unidirectional and Bidirectional operation features as "Only Entrance", "Only Exit", "Entrance and Exit" Self-centered and smooth operation by means of spring and hydraulic damper Extra secure 60 degrees anti-reverse system to prevent intrusion Mechanism do not lock itself at middle position to avoid any trapping in the event of power failure Handling more than 30 passengers per minute While Cage type design enhances security, its modularity ensures easy part replacement Equipped with a lockable top cabinet for ease of service Electrical and mechanical safety for all components, To avoid injuries, all corners and sides are rounded Entry and Exit Manual Override option with locked switch cabinet (optional) Fail-Safe: Main mechanism released and unlocked automatically. Arms rotates free (standard) Fail-Secure: Mechanism remains locked or released only for selected direction (optional) ISO 9001:2015, CE

* Subject to change depending on design or project needs without prior notice

2 Years

SecureLineGF-8800Datasheet v.2.0

Optional Features



Manual Override Box

Placed at the secure side of the roof within a locked compartment, Manual Override Box provides ease of passage mode configuration for authorized security personnel. Available optionally, this feature comes as default in "-T" configuration

Passage Tracking Sensors

In order to acknowledge physical passage of the user, passage tracking feature is provided with passage sensors, which are located at 4 different points through the passage. Available optionally, this feature comes as default in "-T" configuration

Optional Accessories



Top Panel LED Lighting

A more visible passage indication is provided with LED Lights placed both at entry and exit sides.



Stand Alone Card Reader

For sites without Access Control System, different types of stand-alone card readers are available.



Top Panel Spot Light

For remote areas with low or no illumination, passage enlightenment is available with spot lights



Button Control Unit

Designed for guard rooms, provides ease of operation for security personnel.

Finishing Options

Standard 304 Stainless Steel, Satin Finishing	g
---	---

Optional 316 Grade Stainless Steel, Satin Finishing

Optional Powder Coating with Anti-Rust Layer and Heat Treatment (RAL Colours Available)





ACCESS CONTROL SOLUTIONS TURNSTILES **BARRIERS** ID SYSTEMS

Sales Inquiries: export@gateset.com.tr Technical Inquiries: technical@gateset.com.tr Project Related Inquiries: project@gateset.com.tr

P 00902122278020 Kozyatagi Mah. Bayar Cad. No:72/7 Kadiköy 34742 Istanbul/TURKIYE www.gateset.com.tr